











4ft by 4ft Raised bed planting plan No.3

**14 or 21 inch high 4ft by 4ft Raised Bed Planting Plan No.3**

The plant choices start at the back of the bed with the tallest plants with height gradually decreasing as you move towards the front. The bed should be placed facing south if possible to take best advantage of available light.

**Planting key**

Please see below the planting plan for the crops included in this bed.

		Plant one plant in the centre of each square foot.			Space 5 plants along base of support.
		Divide square foot into 4 equal squares.			Divide into 9 equal squares.